



Navigating the New Member Portal: A Quick Guide

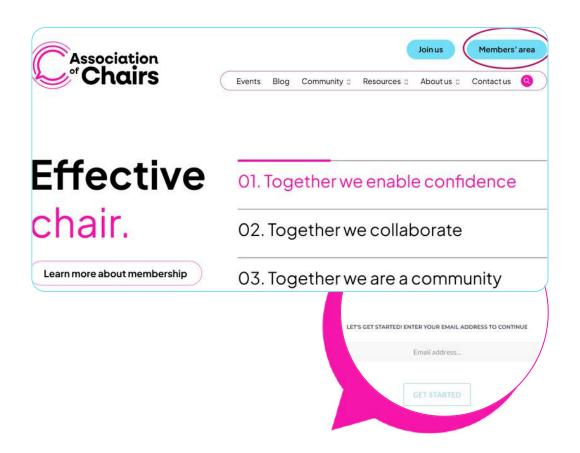
O1 GETTING STARTED

LOGGING INTO MEMBER AREA

The new member portal features a brand-new members area and a new way to log into that.

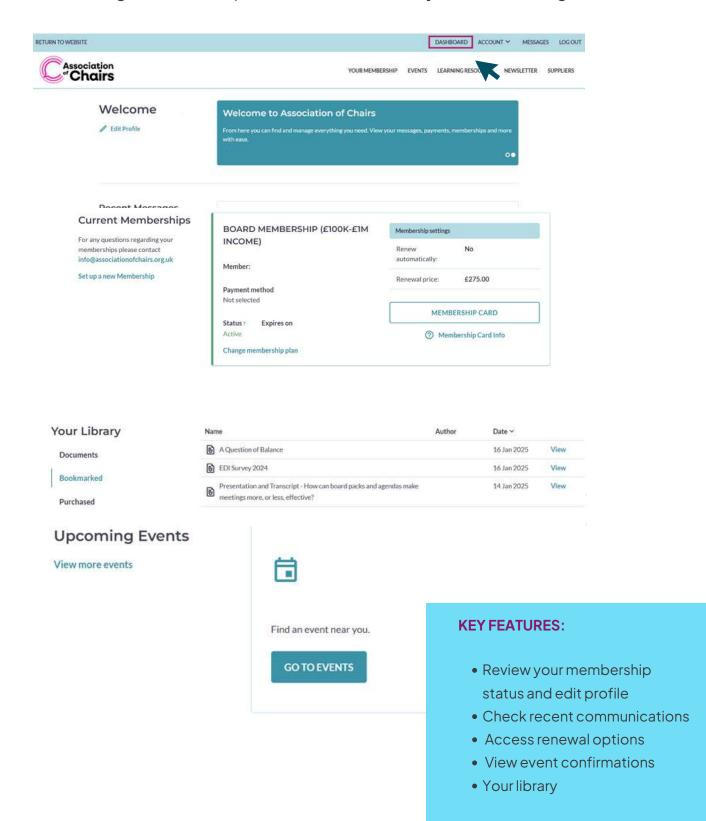
- Go to the <u>website</u> (www.associationofchairs.co.uk) and click the 'Member's Area' button at the top right.
- Enter your email (the one used for your AoC account). The first time you log in, you'll receive an activation code by email.
- Check your email for an activation code (check spam if needed).
- Enter the code and set a new password.

You're in! Access the members' area.



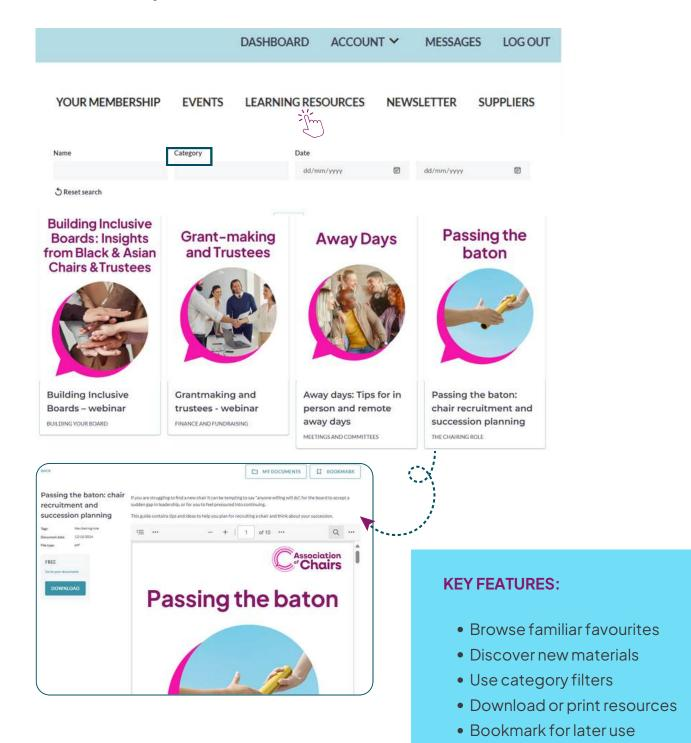
MEMBER DASHBOARD

This is your member dashboard, and here you can see all details about your membership. You can also renew from here and you can see any recent messages, for example confirmation of any event bookings.



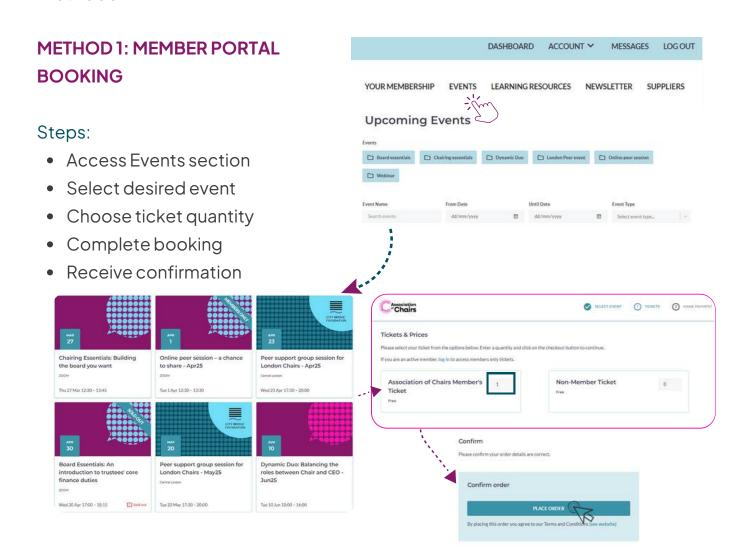
LEARNING RESOURCES

In the members' area, you can browse learning resources, including familiar favorites and a variety of new ones. You can filter them by category. Once you select a resource, you can download and print it or bookmark it for easy access later.



EVENT BOOKING

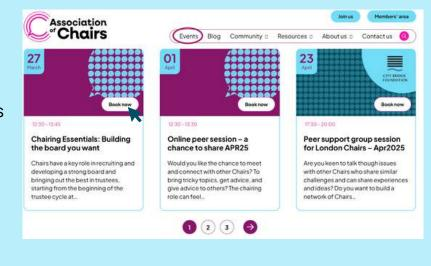
Book and manage your event participation through two convenient methods.



METHOD 2: WEBSITE BOOKING

Steps:

- Navigate to main website events
- Select event
- Follow booking process
- Confirm registration



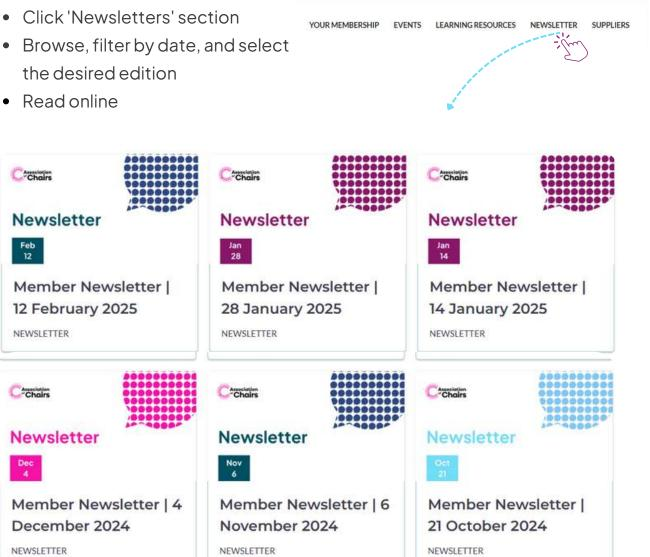
NEWSLETTER ACCESS

Find recent editions of our newsletter in the Members area and stay informed!

DASHBOARD ACCOUNT Y

MESSAGES LOG OUT

STEPS TO ACCESS:



O6 CONTACTUS

For queries, visit the 'Contact Us' page on our website and check the FAQ section. If you still need help, fill in the contact form, or email us at info@associationofchairs.co.uk.

